







On available whilst stocks last

SOAP

REVO II

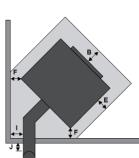
PRETTY AS A PICTURE SIMPLY ELEGANT

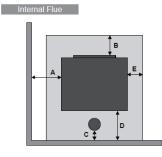
Simplicity is the essence of elegance. Our REVO II pellet fire is the most beautiful proof of this. Modest, aesthetic forms surrounded by strong natural stone. Punching out up to 8.4kW of radiant heat but with very little noise.

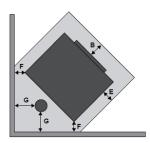


TECHNICAL SPECS

External Flue







	Unit of	
	Measure	REVO II
Clearances		
Flat Wall Install		
Side clearance (A)	mm	100
Front hearth clearance (B)	mm	150
Flue clearance (C)*	mm	25
Rear clearance (D)*	mm	~200
Side hearth clearance (E)	mm	0
Corner Install		
Side clearance (F)	mm	100
Flue clearance (G) *	mm	25
External Flue		
Rear clearance (H) **	mm	100
Side flue clearance (I)*	mm	25
Outside flue clearance (J)*	mm	25

Fire Dimensions	Unit of Measure	REVO II
Height	mm	1090
Width	mm	532
Depth	mm	578
Weight (Steel)	kg	225
Technical Data		
Heating Range	kW	~2.5 to ~8.4
Fuel Consumption	kg/hr	~0.6 to ~1.9
Hopper Capacity	kg	~39
Hopper Burn Time (High)	hr	up to ~20
Hopper Burn Time (Low)	hr	up to ~65
Electric Supply	V/Hz	230/50
Average Electrical Input	W	~20
Ignition Electrical Input	W	~150
Fuse	A	2.5AT
Efficiency (Nett)	%	86
Emissions	mg/MJ	21
Emissions (g/kg)	g/kg	0.38
Fresh Air Requirement	m3/hr	~20

* From shielded flue. Clearances are to be taken from the nearest combustible surface. Please take into account skirting, scotia, cornices and roof timbers.

** The rear clearance is a minimum clearance to combustibles. For servicing and maintenance access we recommend a minimum of 130 - 140mm rear clearance

NOTE: We recommend getting hearth dimensions and clearances confirmed by an installer.

Your RIKA Dealer